

MF-7500 Series High-speed, Flat-bed, Top & Bottom Coverstitch Machine



MF-7500D Series

Semi-dry-head, Flat-bed, Top & Bottom Coverstitch Machine



The MF-7500 Series is a newly developed coverstitch machine provided with lots of mechanisms for improving the seam quality.

It is provided with many different sewing-related mechanisms which contribute to improved seam quality, such as the new feed mechanism, and differential-feed micro-adjustment mechanism. In addition, the machine is provided as standard with a looper thread twining prevention mechanism for improved maintenance.



●MF-7500 Series

High-speed, Flat-bed, Top & Bottom Coverstitch Machine

●MF-7500/UT Series

Direct-drive, High-speed, Flat-bed, Top & Bottom Coverstitch Machine with Needle- and Looper-Thread Trimmer

●MF-7500D Series

Semi-dry-head, Flat-bed, Top & Bottom Coverstitch Machine

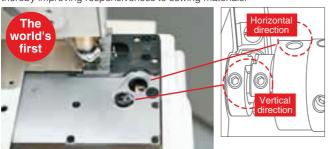
●MF-7500D/UT Series

Semi-dry-head, Direct-drive, Flat-bed, Top & Bottom Coverstitch Machine with Needle- and Looper- Thread Trimmer


Seam quality is improved!!

Thanks to the new feed mechanism, many different types of sewing are achieved.

The feed locus can be adjusted externally. The feed locus is now adjustable in terms of the vertical direction and horizontal direction, thereby improving responsiveness to sewing materials.



Feed longitudinal position adjustment mechanism



The longitudinal position of the feed is adjustable. As a result, uneven material feed and puckering that are likely to occur when sewing products made of elastic materials such as foundations are reduced. This means that the machine promises improved responsiveness to elastic materials.

Differential-feed micro-adjustment mechanism

It is possible to finely adjust the differential feed amount to a best-suited value for the material to be used. The differential feed ratio is constant even if the stitch length is changed.






Micro-lifter mechanism



Elastic material or delicate material can be sewn with the presser foot kept slightly raised. This effectively helps reduce the degree of slippage, warpage and damage of the material.

JUKI's dry-head technology protects sewing products from being stained with oil.

With the excellent functions inherited from the MF-7500 Series, the MF-7500D is provided with a dry frame mechanism to eliminate the cause of oil stains. Stain removing work or re-sewing work is substantially reduced by protecting sewing products from being stained with oil, thereby improving the quality of finished products.



Simplified maintenance mechanism

The looper thread twining prevention mechanism has been improved and is provided as standard for the sewing machine.

In the case of looper thread breakage, the looper thread twining prevention mechanism is activated to trim the looper thread before the thread twines on the looper thread cam. In this way, the looper thread twining prevention mechanism prevents the looper thread from twining on the looper



thread cam. In addition, the looper thread cam, which has been incorporated in the sewing machine, has been changed so that it is mounted outside of the sewing machine. The externally-mounted looper thread cam promises improved maintainability.

Commercially-available gauge components are applicable with no additional work.

As a result of the commonality of components, commercially-available components (presser foot, throat plate and needle clamp) are now applicable and easily obtainable.

All of the sewing machines with a thread trimmer are provided with a direct-drive motor.

The direct-drive motor system has been adopted by all of the sewing machines with a thread trimmer. As a result, the sewing machine starts up swiftly and promises increased stop accuracy, thereby demonstrating improved responsiveness. In addition, the machine is no longer provided with a V-belt. This means that the adoption of the direct-drive motor is also



effective in the elimination of belt shavings. Power is directly transmitted from the motor to the sewing machine, thereby contributing to reduced power consumption. (This sewing machine reduces power consumption by 29% as compared with the conventional models.)



Universal type (basic type)





The machine can be used for the hemming process of the sleeves and bottoms of T-shirts and for the covering process for sportswear and knitwear.

The front cover is trimmed to allow operators to bring their hands closer near the needle entry area, thereby increasing work efficiency in the covering process, etc.





List of subclass machines

Application	Seam	Model No.	Ţ	ا	!!	Ţ	00	1	()
			Number of needles	Number of threads	Needle gauge (mm)	Stitch length *1 (mm)	Differentialfeed ratio	Presser foot lifting amount *2 (mm)	Max. sewing speed (sti/min)
		MF-7522-U11-B**	2	4	3.2,4.0	1.2~3.6	1:0.7~1:2	5 (8)	6,500
		MF-7523-U11-B**	3		4.0,4.8,5.6,6.4				
MF-7500-U11		MF-7523-U11-D64		5	6.4				
Universal type (basic type)		MF-7523-U11-B**/UT35		5	5.6,6.4				6,000
		MF-7523-U11-B**/UT37			4.8,5.6,6.4				
		MF-7524-U11-D**	4	6	5.2,6.0				4,200
MF-7500D-U11 Universal type		MF-7523D-U11-B** MF-7523D-U11-B**/UT35 MF-7523D-U11-B**/UT37	3	5	5.6,6.4	1.2~3.6 1:0.7~1:2		5 (8)	5,000
(basic type)	H	MF-7524D-U11-D60	4	6	6.0			4	4,200

^{*1} Stitch length can be adjusted to 4.4mm at the maximum.

C11 For collarette attaching







This model is best suited for attaching collarettes on underwear, briefs and knitwear. Ease of use is further improved by using the electromagnetic type tape cutter (TC16).





*U11: Modification to the universal type (basic type) model is easily achieved simply by changing the throat plate and feed dog.

Replacement parts for basic type A front bracket is supplied



List of subclass machines

List of Subclass machines						-			
Application	Seam	Model No.	Number of needles	Number of threads	-I I- Needle gauge (mm)	Stitch length *1 (mm)	Differentialfeed ratio	Presser foot lifting amount *2 (mm)	Max. sewing speed (sti/min)
MF-7500-C11		MF-7522-C11-B** MF-7522-C11-B40/TC16	2	4	3.2,4.0 4.0	1.2~3.6	1:0.6~1:1	5 (8)	6,500
For collarette attaching		MF-7523-C11-B** MF-7523-C11-B56/TC16	3	5	4.8,5.6,6.4 5.6	1.2~3.0			
MF-7500D-C11	MF-7500D-C11 For collarette attaching	MF-7522D-C11-B40 MF-7522D-C11-B40/TC16	2	4	4.0	1.2~3.6	1:0.7~1:1.1	5 (8)	5,000
		MF-7523D-C11-B** MF-7523D-C11-B56/TC16	3	5	5.6,6.4 5.6	1.2~3.0			

Stitch length can be adjusted to 4.4mm at the maximum

^{*2} The lift of the presser foot is 5mm for the top and bottom coverstitch machine, and 8mm for the bottom coverstitch machine

² The numeric value indicates the lifting amount of the presser foot for top and bottom coverstitch. The numeric value given in parentheses indicates the lifting amount of the presser foot for bottom coverstitch.

For elastic lace attaching (with right hand fabric trimmer)







This model is best suited for the sewing of elastic lace in shorts and underwear.

The right hand fabric trimmer cuts the multi-layered part of a joined section with outstanding consistency. Beautifully finished products are achieved with the seams and material edges aligned. The right hand fabric trimmer mechanism's easy installation / removal of the entire unit facilitates the adjustment of related parts, such as the alignment of a looper.

*The machine can also be used for collarette-attaching processes by removing the knife unit. (Replacement of the gauge and cover is required



List of subclass machines

Application	Seam	Model No.	Number of needles	Number of threads	Needle gauge (mm)	Stitch length *1 (mm)	Differentialfeed ratio	Presser foot lifting amount *2 (mm)	Max. sewing speed (sti/min)
		MF-7522-E11-B**			3.2,4.0	0.9~3.6	1:0.9,1:1.8	5 (8)	6,500
MF-7500-E11		MF-7522-E11-B40/MD11 MF-7522-E11-B40/MD11/TC16*	2	4	4.0				5,000
Elastic lace attaching		MF-7523-E11-B** MF-7523-E11-B**/MD11 MF-7523-E11-B**/MD11/TC16*	3	5	5.6,6.4	0.9~3.0	(1:0.6,1:1.1)		6,500 5,000
	√	MF-7522D-E11-B40/MD11	2	4	4.0				
MF-7500D-E11		MF-7523D-E11-B56	3		5.6	0.9~3.6	1:0.9,1:1.8 (1:0.6,1:1.1)	5 (8)	5,000
Elastic lace		MF-7523D-E11-B**/MD11		5	5.6,6.4				
attaching		MF-7523D-E11-B56/MD11/TC16*			5.6				

^{*1} Stitch length can be adjusted to 4.4mm at the maximum.

Device

TC16 Electromagnetic type tape cutter

It is a device for cutting the tape or lace at the beginning or end of sewing. It is easily actuated to cut tape with the knee switch.

- ●The knife is able to cut lace and tape up to 40mm wide.
- ●The sharpness of the knife can be easily adjusted. In addition, replacement of the moving knife and counter knife, as well as the adjustment of their mesh, can be carried out with ease.



TC16

MD11 Mechanical type metering device

- ●The metering device supplies a consistent length of tape in synchronization with the feed. (tape lengths: 0.9 to 3.5mm per stitch.)
- •Elastic tapes of up to 45mm in width can be used.
- ●The drive roller/driven roller can be held open to facilitate tape placement.



Adjustment of the tape feeding amount

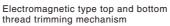
^{*2} The lift of the presser foot is 5mm for the top and bottom coverstitch machine, and 8mm for the bottom coverstitch machine

UT35 Electromagnetic type top and bottom thread trimming device/Auto-lifter

It is an electromagnetic type automatic thread trimming device/auto-lifter. The machine does not need an air compressor to achieve easy layout changing.









- 1 Presser lifter drive mechanism
- 2 Thread trimmer drive mechanism

UT37 Pneumatic type top and bottom thread trimming device/Auto-lifter


It is a pneumatic automatic thread trimming device / auto-lifter.

Since the automatic lift of the presser foot and automatic thread trimming can be activated by lightly depressing the pedal, work efficiency is dramatically increased.





Pneumatic type top and bottom thread trimming mechanism



Presser lifter drive mechanism

2 Thread trimmer drive mechanism

By using an air blow type wiper nozzle (supplied as an accessory), the needle thread can be blown upon thread trimming at the end of bottom coverstitching.



Air blow type wiper

Compressedair / Air consumption (with automatic thread trimmer)

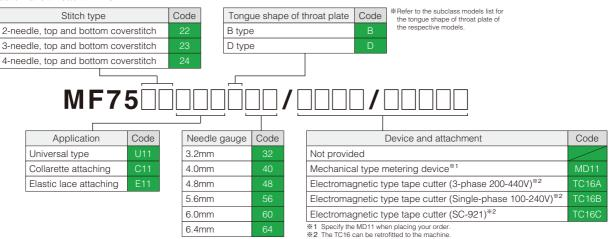
UT	37		
Top and bottom thread trimmer Auto-lifter	thread trimmer Air blow type		Compressed air MPa
•	_	0.7	0.5
•	•	182	0.5

WHEN YOU PLACE ORDERS

Please note when placing orders, that the model name should be written as follows:

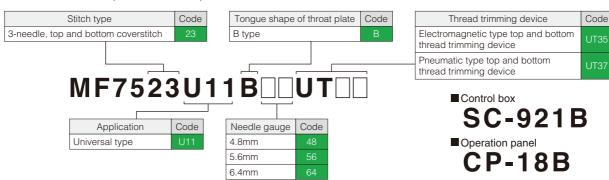
MF-7500





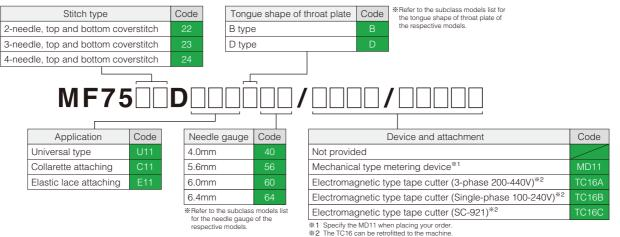
^{**} Refer to the subclass mode for the needle gauge of the respective models.

With automatic thread trimmer (Direct-drive motor)



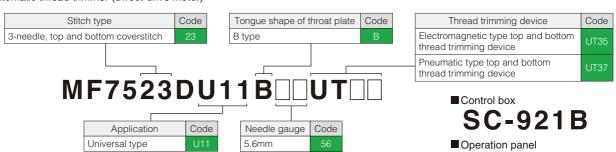
MF-7500D (Semi-dry-head)

Without automatic thread trimmer



•With automatic thread trimmer (Direct-drive motor)

Universal type



CP-18B

5.6mm

6 4mm

■ SPECIFICATIONS (U11, C11, E11)

Model name		MF-7500 series	MF-7500D series				
Stitch type		2-needle/3-needle/4-needle top and bottom covering stitch					
Needle		UY128GAS (#10S) #9S~#12S					
Lift of the presser foot		5mm (with top and bottom covering stitch), 8mm (with bottom covering stitch)					
Stitch pitch adjustment		By dial					
Differential feed adjustment		By micro-adjustment mechanism					
Lubrication		Automatiac	Automatic (frame: no lubrication)				
Lubricating oil		JUKI Machine Oil 18 (equivalent to ISO VG18)					
Feed dog inclination adjustme	nt	Provided as standard					
Micro-lifter		Provided as standard					
Needle bar stroke converting function		Provided as standard: 31mm: at the time of delivery / When sewing a heavy-weight material: 33mm					
Silicon oil tank for needle tip a	nd needle thread	Provided as standard					
Cartridge oil filter		Provided as standard					
Power requirement		Single-phase 100~120V / 200~240V, 3-phase 200~240V (with automatic thread trimmer)					
Power consumption		500VA (with automatic thread trimmer)					
	U11	45kg (without device), 53kg (with UT35), 58kg (with UT37)					
Weight of the machine head	C11	45kg (without device)					
	E11	46kg (without device)					

^{*&}quot;sti/min" stands for "Stitches per Minute."

JUKI ECO PRODUCTS

The MF-7523U11B56/UT37 is an eco-friendly product which complies with JUKI ECO PRODUCTS standards for protecting the environment.



- This sewing machine reduces power consumption by 29% as compared with the conventional models.
- The sewing machine complies with the "Juki Group Green Procurement Guidelines" on the use of hazardous substances, which is stricter than other restrictions, such as those of the RoHS Directive.

For details of JUKI ECO PRODUCTS, refer to : http://www.juki.co.jp/eco_e/index.html

*The RoHS Directive is an EU Directive limiting the use of 6 hazardous substances (lead, hexavalent chromium, mercury, cadmium, PBB and PBDE) in electrical and electronic equipment.

The Juki Green Procurement Guideline is the voluntarily established criteria to eliminate not only the aforementioned six substances, but also other ones which also adversely affect the environment.



The Scope of the Registration: The activities of research development, design, sales, distribution, and maintenance services of industrial sewing machines, household sewing machines and industrial robots, etc., including sales and maintenance services of data entry systems.



2-11-1, TSURUMAKI, TAMA-SHI, TOKYO 206-8551, JAPAN PHONE: (81) 42-357-2254 FAX: (81) 42-357-2274 http://www.juki.com

 $\begin{tabular}{ll} \star Specifications and appearance are subject to change without prior notice for improvement. \end{tabular}$

* Read the instruction manual before putting the machine into service to ensure safety.

* This catalogue prints with environment-friendly soyink on recycle paper.